IMV VIBRATION TEST SYSTEMS series

Water-cooled Vibration Test Systems

K125A/SA18HAG **K125A/EM18HAG**



K-series vibration test system is ideal for testing of large sized specimen with high acceleration test requirements, in the field of electronic assemblies, automotive parts, aviation, avionics parts satellite. K series is designed to meet international test standards including IEC, ISO and JIS.

IMV's patented upper (armature) support system; Parallel Slope Guide has improved the durability of the system extending the lifetime of the upper guidance system, with a lifetime of up to several times greater than the other standard shaker. Extended displacement available up to 100 mm (4 inch) with K series.



1. High-excitation-force and long stroke

Force rating up to 200 kN, wide frequency range up to 3,000. To allow long stroke testing, maximum displacement 100 mm (4 inch) is available with K125LS shaker.



PSG guide system

2. Easy maintenance

All connections of electricity and water are in the upper part of the armature.

It is easy to inspect and change the armature



3. Improvement of testing environment

No exhaust noise of the cooling blower. Further, with the operation of intelligence Shaker Management (ISM), EM range can reduce power consumption and CO2 emissions automatically.

eco-shaker



IMV CORPORATION

IMV VIBRATION TEST SYSTEMS K series

Water-cooled Vibration Test Systems

K125A/SA18HAG K125A/EM18HAG



System Specification					
System Model		K125A/ SA18HAG	K125A/ EM18HAG		
Frequency Range (Hz)		0-2,500			
Rated Force	Sine (kN)	125			
	Random (kN rms) *1	125			
	Shock (kN)	250			
	High Velocity Shock (kN)	-	165		
Maximum Acc.	Sine (m/s²)	1,000			
	Random (m/s ² rms)	700			
	Shock (m/s²)	2,000			
	High Velocity Shock (m/s²)	-	2,000		
Maximum Vel.	Sine (m/s)	2.0			
	Shock (m/s peak) *3	2.0			
	High Velocity Shock (m/s peak)	-	3.5		
Maximum Disp.	Sine (mmp-p)	51			
	Maximum Travel (mmp-p)	62			
Maximum Load (kg)		2,000			
Power Requirements (kVA)*2		170			
Breaker Capacity (A)		300			

^{**} Random force ratings are specified in accordance with ISO5344 conditions: *2 Power supply: 3-phase 380/400/415/440 V, 50/60 Hz. A transformer is required for other supply voltages.

Vibration Generator (K125A)			
Armature Mass (kg)	80		
Armature Diameter (ϕ mm)	560		
Armature Resonance (Hz)	1,900		
Allowance Eccentric Moment (Nm)	2,450		
Mass (kg)	7,000		

Power Amplifier	SA18HAG- K125A	EM18HAG -K125A
Maximum Output (kVA)	124	
Mass (kg)	2,600	

Cooling (VE-HE-150-SA)					
Mass (kg)	400				
Environmental Data					
Input Voltage Supply	380/400/415/440				
Compressed Air Supp	0.7				
Facility Carling Mater 5	390 at ∆t =5°C				
Facility Cooling Water F	151 at Δt=12°C				
Working Ambient Temperature	Temperature (°C)	0-40			
	Amplifier (°C)	0-85			

Vibration Generator (K125A)

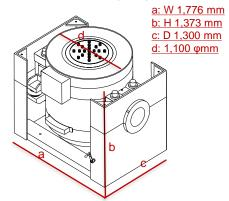
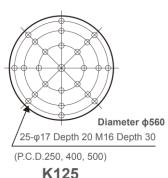


Table Insert Pattern (unit: mm)

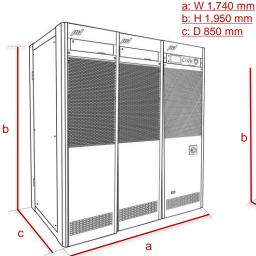


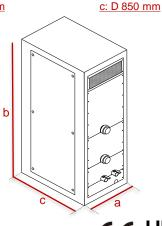
a: W 580 mm

b: H 1,700 mm

Amplifier (SA18HAG-K125A/EM18HAG-K125A)

Heat Exchanger





^{*3} If the tests (Sweep or Spot) include high velocity, the maximum velocity value should be reduced to 1.4 m/s.

^{*}The specification shows the maximum system performance. For long-duration tests, system must be de-rated up to 70%.

Continuous use at maximum levels may cause failure. Please contact IMV if your system operates at more than 70%.

^{*}For random vibration tests, please set the test definition of the peak value of acceleration waveform to operate at less than the maximum acceleration of shock.

^{*}Frequency range values vary according to the sensor and vibration controller.
*Armature mass and acceleration may change when a chamber is added.