# IMV VIBRATION TEST SYSTEMS K series

### Water-cooled Vibration Test Systems

# K125LS/EM30HAG



K-series vibration test system is ideal for testing of large sized specimen with high acceleration test requirements, in the field of electronic assemblies, automotive parts, aviation, avionics parts satellite. K series is designed to meet international test standards including IEC, ISO and JIS.

IMV's patented upper (armature) support system; Parallel Slope Guide has improved the durability of the system extending the lifetime of the upper guidance system, with a lifetime of up to several times greater than the other standard shaker. Extended displacement available up to 100 mm (4 inch) with K series.



## 1. High-excitation-force and long stroke

Force rating up to 200 kN, wide frequency range up to 3,000. To allow long stroke testing, maximum displacement 100 mm (4 inch) is available with K125LS shaker.



PSG guide system

#### 2. Easy maintenance

All connections of electricity and water are in the upper part of the armature.

It is easy to inspect and change the armature



# 3. Improvement of testing environment

No exhaust noise of the cooling blower. Further, with the operation of intelligence Shaker Management (ISM), EM range can reduce power consumption and CO2 emissions automatically.

eco-shaker



**IMV CORPORATION** 

# IMV VIBRATION TEST SYSTEMS K series

#### Water-cooled Vibration Test Systems

#### K125LS/EM30HAG



System Specification				
System Model		K125LS/EM30HAG		
Frequency Range (Hz)		0-2,000		
Rated Force	Sine (kN)	125		
	Random (kN rms) *1	125		
	Shock (kN)	375		
	High Velocity Shock (kN)	245		
Maximum Acc.	Sine (m/s²)	1,000		
	Random (m/s <sup>2</sup> rms)	700		
	Shock (m/s²)	2,000		
	High Velocity Shock (m/s²)	2,000		
Maximum Vel.	Sine (m/s)	2.0		
	Shock (m/s peak) *3	2.0		
	High Velocity Shock (m/s peak)	3.5		
Maximum Disp.	Sine (mmp-p)	100		
	Maximum Travel (mmp-p)	116		
Maximum Load (kg)		2,000		
Power Requirements (kVA) *2		190		
Breaker Cap	350			

- \*1 Random force ratings are specified in accordance with ISO5344 conditions.
- \*2 Power supply: 3-phase 380/400/415/440 V, 50/60 Hz. A transformer is required for other supply voltages.
- \*3 If the tests (Sweep or Spot) include high velocity, the maximum velocity value should be reduced to 1.4 m/s.
- \*The specification shows the maximum system performance. For long-duration tests, system must be de-rated up to 70%.
- Continuous use at maximum levels may cause failure. Please contact IMV if your system operates at more than 70%.
- \*For random vibration tests, please set the test definition of the peak value of acceleration waveform to operate at less than the maximum acceleration of observed.
- \*Frequency range values vary according to the sensor and vibration controller. \*Armature mass and acceleration may change when a chamber is added.

Vibration Generator (K125LS)		
Armature Mass (kg)	100	
Armature Diameter ( $\phi$ mm)	560	
Armature Resonance (Hz)	1,700	
Allowance Eccentric Moment (Nm)	2,450	
Mass (kg)	8,000	

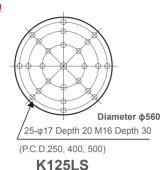
Power Amplifier	EM30HAG-K125LS	
Maximum Output (kVA)	155	
Mass (kg)	3,550	

Cooling (VE-HE-150-SA)					
Mass (kg)	400				
Environmental Data					
Input Voltage Supply	380/400/415/440				
Compressed Air Supp	0.7				
Facility Condition Makes F	390 at Δt =5°C				
Facility Cooling Water F	151 at Δt=12°C				
Working Ambient Temperature	Temperature (°C)	0-40			
	Amplifier (°C)	0-85			

#### Vibration Generator (K125LS)

a: W 1,990 mm b: H 1,546 mm c: D 1,370 mm d:1,100 φmm

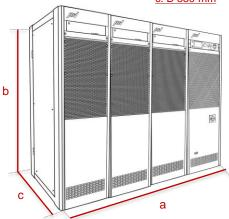
Table Insert Pattern (unit: mm)

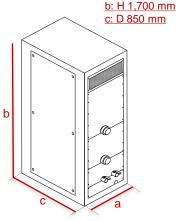


**Heat Exchanger** 

Amplifier (SA20HAG-K125LS/EM20HAG-K125LS)







a: W 580 mm

